Resources Directorate Internal Audit Section



Investigation Team Progress Report

(as at 28 February 2023)

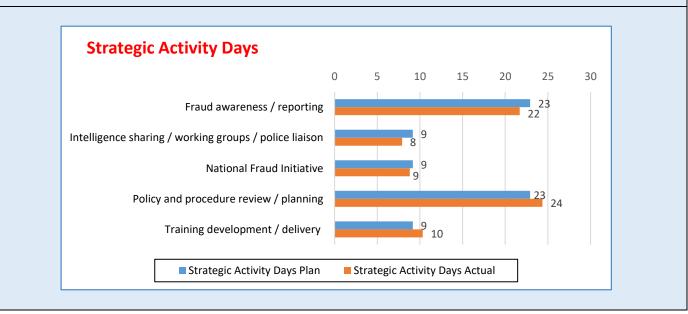
| 2022/23 |
|---|
| Planning & Resources |
| Further to the high-level allocation of days reported to Committee on 25 January 2022, four hundred and |

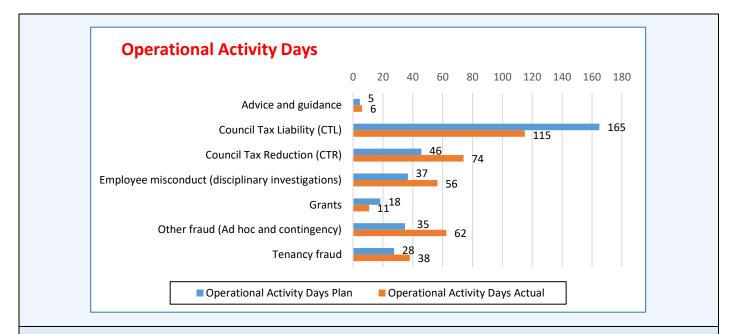
Further to the high-level allocation of days reported to Committee on 25 January 2022, four hundred and forty-three chargeable days were available based on current resources, indicatively split between strategic (80 days) and operational activities (363 days), as summarised below:

| Strategic | Fraud awareness / reporting | 25 | |
|-------------|--|-----|------|
| | Policy and procedure review / planning | 25 | |
| | Intelligence sharing / working groups / police liaison | 10 | Days |
| | National Fraud Initiative | 10 | |
| | Training development / delivery | 10 | |
| Operational | Council Tax Liability (CTL) | 180 | |
| | Council Tax Reduction (CTR) | 50 | |
| | Employee misconduct (disciplinary investigations) | 40 | |
| | Other fraud (Ad hoc and contingency) | 38 | Days |
| | Tenancy fraud | 30 | |
| | Grants | 20 | |
| | Advice and guidance | 5 | |

<u>NB</u> – Audit Manager time is not included within the above apportionment.

Activities





Training and Awareness

Mandatory Fraud Awareness training continues to be delivered. More than 6,700 staff and school governors have completed the eLearning or attended a face-to-face session. The eLearning module that was created by the Corporate Fraud Investigation Team is currently under review in order for a refreshed module to be developed and published during 2023.

National Fraud Initiative (NFI)

The National Fraud Initiative (NFI) is a counter-fraud exercise across the UK public sector which aims to prevent and detect fraud.

Biennial - National Exercise

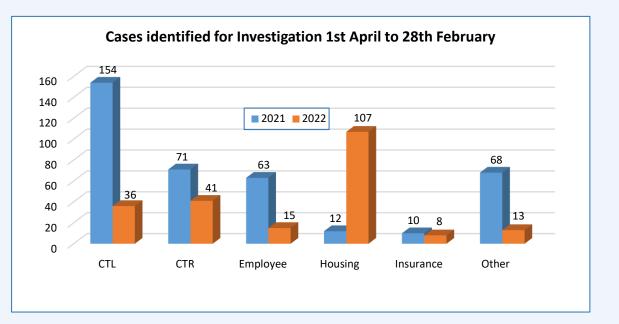
Output from the current exercise NFI 2022/23 has now been received and the Corporate Fraud Investigation Team is liaising with Directorates to ensure that resources are allocated and matches risk assessed and reviewed.

| Dataset | Example activity area | |
|----------------------|---|--|
| Blue badge | Potential misuse of blue badge parking passes belonging to someone who has died o cases where individuals have claimed more than one blue badge | |
| Council tax | Individuals claiming Council Tax reduction who failed to declare an income or change | |
| reduction scheme | of circumstances | |
| Housing benefit | Individuals claiming housing benefit who failed to declare an income or change of circumstances | |
| Housing tenancy | Social housing tenants who were subletting or had multiple tenancies unlawfully | |
| Housing waiting list | Social housing waiting list applicants who were not entitled to social housing | |
| Payroll | Employees working for one organisation while being on long-term sick leave at another | |
| Pensions | Individuals obtaining the pension payments of a dead person | |
| Trade creditor | Traders who intentionally or unintentionally submitted duplicate invoices for payment | |
| Procurement | To identify potential undeclared interests that have given a pecuniary advantage | |

More than 12,000 matches have been generated relating to the following areas:

Cases Identified for Investigation

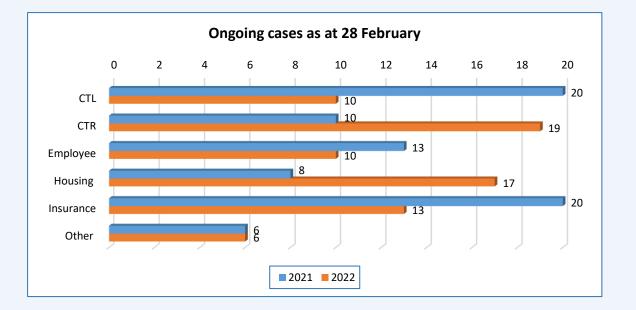
Excluding blue badge pilot work and outcomes as reported separately, 220 cases have been identified for investigation so far this year, compared to 378 for the same period last year:



The cases designated as other this year related to, 4 various grants, business rates, care provider, 2 concessionary travel, 2 insurance, pension fraud, scam attempt, a stolen / intercepted cheque.

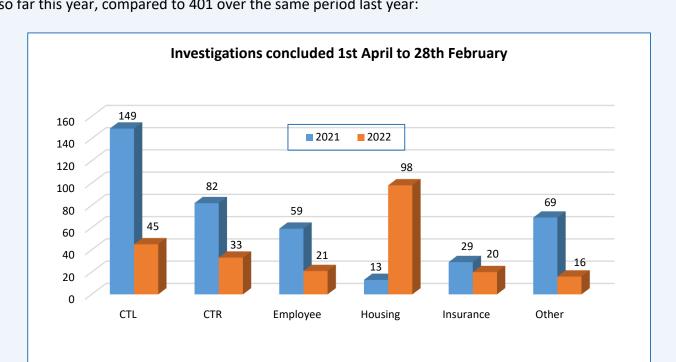
Ongoing Cases

Excluding blue badge pilot work and outcomes as reported separately, there are currently 75 investigations ongoing, compared to 77 for the same period last year:



The cases designated as other this year related to, Business Grant, Concessionary Travel, Corruption, Domiciliary Care, Guardianship Order, and Concessionary travel.

Concluded Cases

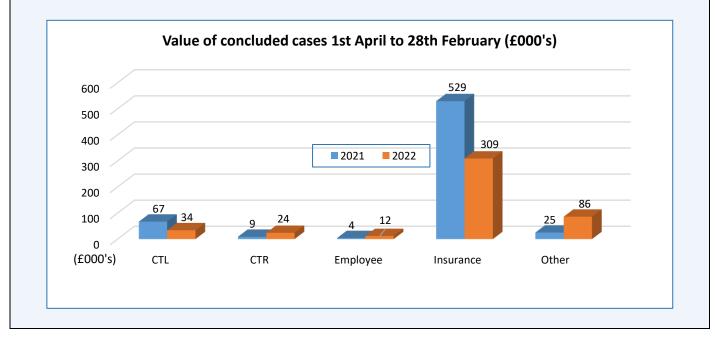


Excluding blue badge pilot work and outcomes as reported separately, 233 investigations have concluded so far this year, compared to 401 over the same period last year:

The cases designated as other this year related to, 7 various grants, Business Rates, Care Provider, Conflict of interest, Corruption, Insurance, a stolen / intercepted cheque, Pension, Concessionary Travel, and an attempted Scam.

Financial Value

Excluding blue badge pilot work and outcomes as reported separately, £465,853 has been attributed to concluded cases in the 2022/23 year to date, compared to £633,757 for the same period last year:



- Insurance cases relate to contrived, exaggerated, fictitious misrepresented, and staged claims.
- Council Tax Liability investigations typically relate to cases of false information provided to receive a discount, or a failure to declare the occupation of a second adult, when in receipt of a single person discount.
- Council Tax Reduction investigations typically relate to those on low income, in receipt of a discount, failing to declare their income properly.
- The cases designated as other related to 1 Covid Grant, 1 Insurance claim, 1 stolen / intercepted cheque, 1 attempted Scam, and 1 Pension claim.

Blue Badge Update

Further to the above activities, on-street enforcement activity continues, this year 67 badges were seized, 11 individuals have received fines. There are 19 cases ongoing which are at various stages of investigation, including being prepared for / due to go to Court.